

## JAMES BARONE RACING AFTERMARKET PARTS AND ACCESSORIES


### 2014+ Mazda 3/6 Shift Knob Installation Instructions

What you will need:

- Your hands
- 15mm deep socket
- Socket wrench

Ok let's get started....

1. Remove the OEM shift knob by rotating it counter clockwise.



2. Unsnap and loosen the emergency brake boot cover. The emergency brake should be in the fully engaged position.



3. Now remove the cup holder section of the center console by opening the arm rest, and pulling up and towards the front of the vehicle.



4. Lift up, clear the emergency brake handle and separate it from the section surrounding the shifter.




5. Lift up and slightly and pull to remove the section surrounding the shifter. The section in front of the shifter may come with it.




 $P_{age}3$ 

6. Place the included aluminum spacer over the shifter stalk.



- 7. Next, replace the panels of the center console removed in the previous steps.
- 8. Using a 15mm 6 point socket carefully install the included shift knob adapter on to the shifter stalk until it's all the way down to where the threads stop and tighten to 12ft-lbs.



9. Next thread the jamb nut in to the shift knob using a 3/8" allen wrench or large flat head screw driver until it bottoms. Then, back the jamb nut out 6 full revolutions.



10. Carefully thread the shift knob on to the adaptor. It may be necessary to remove the knob and make small adjustments to the jamb nut inside the knob for it to stop in about the 11 o'clock position shown below.



- 11. Once you have the knob snug in the 11 o'clock position give it a slight twist to lock it down in to the 12 o'clock position.
  - To remove the knob, get a firm grip on it then, give it a quick snap of your wrist in the counter clockwise position to unlock it.
  - To increase the height of the knob, unscrew the jamb nut inside the knob to achieve the desired height and repeat step 10.

# Congratulations!! You've now completed the installation of your new JBR Heavy Shift Knob!

#### **SHIPPING**

All orders are carefully inspected and packaged prior to shipment. The recipient must inspect all shipments for damage and report any damage to the carrier and JAMES BARONE RACING immediately. JAMES BARONE RACING is not responsible for damage that occurs during shipping.

#### **RETURNS:**

All sales are final. JAMES BARONE RACING will only except returns in the event of a manufacturer's defect. Defective items will be exchanged for the identical item or repaired at our discretion. Return shipping costs are the responsibility of the purchaser. An RMA # (Return to Manufacturer Authorization Number) must accompany all returns. In rare cases when a return is accepted, a 20% restocking fee will be deducted from the refund or credit. Shipping charges are non- refundable. No returns or exchanges will be accepted after 30 days.

#### **DISCLAIMERS:**

Failure to carefully follow the installation instructions for your JAMES BARONE RACING product could result in significant property damage, personal injury, injury to others or even death. Please take the time to read and thoroughly understand the instructions prior to installation. The instructions are as accurate as possible and may vary slightly from model year to model year. Professional installation is recommended.

Neither JAMES BARONE RACING nor any of its employees, officers, directors, or shareholders will accept responsibility for improper use or installation of our products. JAME BARONE RACING is not responsible for the misuse, incorrect installation, or failure of any product we sell. Under no circumstances, including but not limited to negligence, will JAMES BARONE RACING be liable for special or consequential damages that result from the use or inability to use our products. JAMES BARONE RACING does not assume responsibility for any damage to the user, driver, passenger or vehicle resulting from the operation of a JAMES BARONE RACING product. PLEASE DRIVE RESPONSIBLY.

#### **WARRANTY:**

All JAMES BARONE RACING products carry a lifetime warranty to the original purchaser. Warranty is non-transferable. Warranty does not cover damage or failure caused by abuse, misuse, faulty installation or repairs not conducted by JAMES BARONE RACING. JAMES BARONE RACING is not liable for consequential damages arising from the use of our products or any indirect damages resulting in the loss of property, revenue or costs for towing, removal, installation, or re-installation. To receive warranty service you must contact JAMES BARONE RACING to receive an RMA # (Return to Manufacturer Authorization Number) at which time you will be provided with instructions for returning the faulty product

#### **CONTACT:**

If you have questions or problems, e-mail us at jamesbaroneracing@gmail.com. Posting questions or problems in the forums or other social media outlets will only delay you from getting the correct answer or personalized attention from us.

Copyright © 2015 James Barone Racing LLC. Any unauthorized reproduction or publication of this document is a strictly prohibited without the written consent of James Barone Racing.